### CREATING DIGITAL LESSONS USING TES TEACH



Dr. E. SUJITH GLADWIN
ENGLISH LANGUAGE TEACHER &
TRAINER
S.N(JR) GOVERNMENT HIGH SCHOOL
VELLUR, VIRUHUNAGAR, TAMILNADU

## **DIGITAL LESSONS**



- POWERFUL AND VERSATILE
- RICH ONLINE LESSONS
- DIGITAL LOCKER
- ONLINE PORTFOLIO
- COMBINE CONTENT FROM WEB AND COMPUTER
- STUDENTS CREATE THEIR OWN LESSONS
- COLLABORATE WITH EACH OTER



Save time by collecting all digital content in one place



Achieve learning goals with

fun, interactive lessons



**ASSESS** 

Monitor student understanding with quizzes and discussions

# Combine digital content and your files to create a lesson

- Tes resources
- YouTube
- **Links**

- **PDFs**
- PowerPoint
- Word Doc

- Images
- Dropbox
- Google Drive







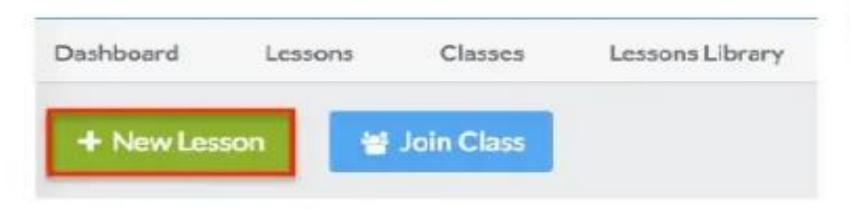








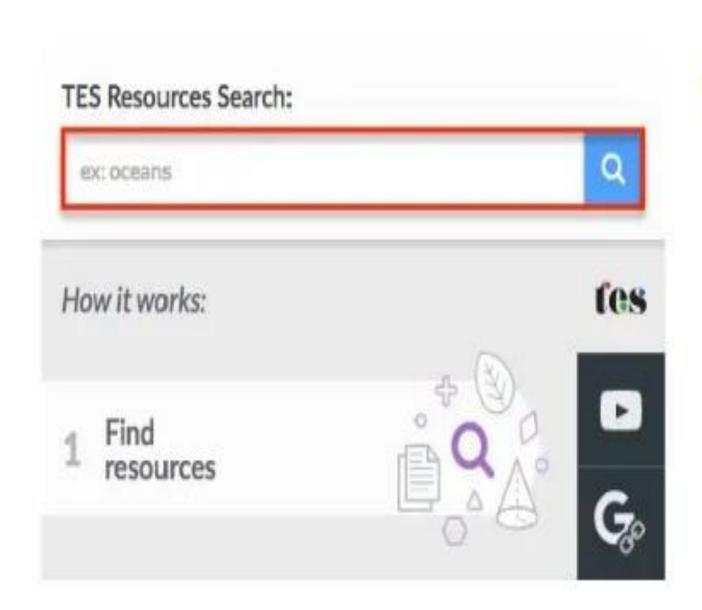
#### How to create a TES Teach lesson



Click New Lesson.



Title your lesson.

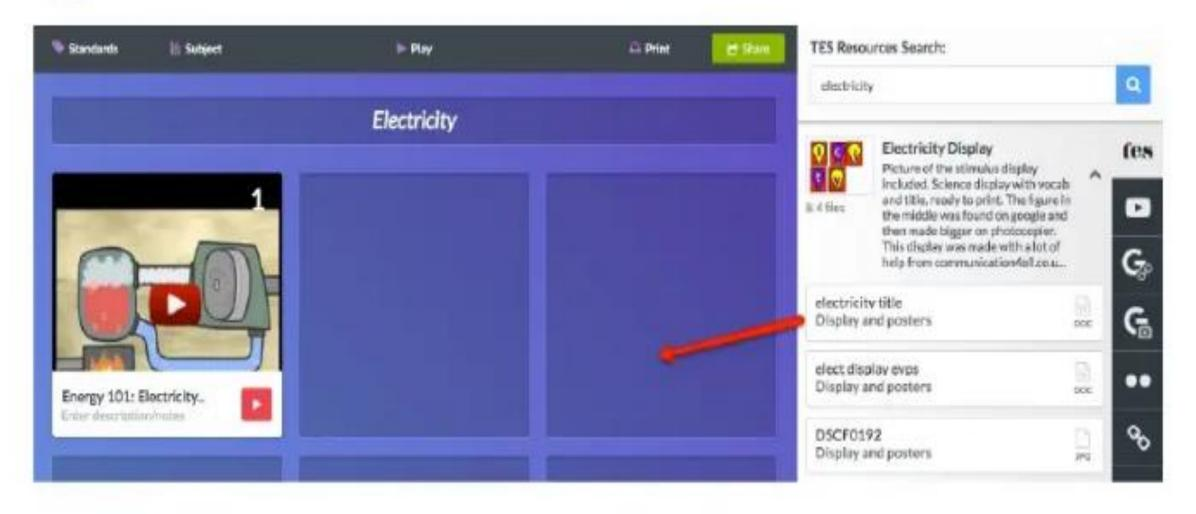


Search for relevant content in TES
(our marketplace of original teaching
resources created by educators),
YouTube, Google, Flickr, and other
sites.

### How to create a TES Teach lesson

0

Drag and drop desired content from search results into a tile.





Dr. E.SUJITH GLADWIN
TEACHER TRAINER & EDUCATOR
sujithgladwin@gmailcom